

International Journal of Advanced Research in Computer and Communication Engineering ISO 3297:2007 Certified

Vol. 5, Issue 12, December 2016

# Sentiment Analysis of Android Application Feedback Data using Hadoop

Prakash R. Andhale<sup>1</sup>, Prof. S.M. Rokade<sup>2</sup>

M.E. Student, Department of Computer Engineering, SVIT, Nasik, India<sup>1</sup>

Assistant Professor, Department of Computer Engineering, SVIT, Nasik, India<sup>2</sup>

Abstract: In today's highly developed word every person in society are express themselves via various number of medium on the internet every minute. At the every minute the large number of heterogeneous data is generated. This data may be in text format which are retrieved from forums and the social media websites. This data is also called as unstructured data. The thought of users related to the particular application or the topics like politics, economics, social affairs and products. These are extract from various type of technologies for the highly importance to make the forecast for one-to-one consumer marketing. In this paper we propose the analysis of the "Is selected android application genuine or fraud by android application users through their in order to mine what they think. Hence we are using hadoop framework for sentimental analysis which will process the large amount of data on a hadoop cluster faster.

Keywords: Sentiment analysis, Information extraction, Big Data, Hadoop, Stemming Algorithm, Tokenization, NLP.

#### **INTRODUCTION**

Sentiment analysis is nothing but the extract the of the Motivation: users or the opinion mining. The process of Today we are living in the world which is surrounded by computationally identifying and categorizing inhibits in a 99% of data. There are different microblogging sites token of text, especially in order to determine the writer's where users express their views about different products attitude towards a particular topic or product. Sentiment these views are nothing but opinions of people and it will Analysis is the process of detecting the contextual polarity of text. In other words, it determines whether a piece of writing is positive, negative or neutral.

#### Android Application and Ratings Data:

particular application data received from users. The analyses opinions of people. This product will be useful in million number of application are available on Google play store and the each application hits the huge number of and ratings in the range of Zettabyte per years. This huge amount of raw data can be used for industrial or business purpose by organizing according our requirements and process.

#### About this Paper:

In this paper, we are going to implement a system in Hadoop which analyses Android application feedback data (i.e and ratings data) where cluster of nodes will be formed. Android application and ratings data is in the form applications of sentiment analysis are broad and powerful. of comments and number which are nothing but sentiments that is opinions, feelings of people. This data will be collected by using Google API.

By analyzing this data, our system will give output in the form of positive, negative and neutral counts of and finally predict whether given application is genuine or fraud. In this case, it makes the use of data dictionary for classifying the data. This data can be used further according to particular application. And this analyzed data react accordingly is something that Expedia Canada took can be represented in the form of line and dotted graphs.

go waste if it is not used in proper way so there is a need to use opinions of people in improving productivity, usefulness, functionality of particular product or application or technique or any entertainment resource.

Android application feedback data is nothing but the of Hence, there is a need to develop a product which cans increasing market value of industries as well as satisfy needs of customers.

#### **BRIEF DESCRIPTION**

Need of Sentiment Analysis:

Sentiment analysis is extremely useful in social media monitoring as it allows us to gain an overview of the wider public opinion behind certain topics. Social media monitoring tools like Brand-watch Analytics make that process quicker and easier than ever before. The The ability to extract insights from social data is a practice that is being widely adopted by organizations across the world. Shifts in sentiment on social media have been shown to correlate with shifts in the stock market.

The Obama administration used sentiment analysis to gauge public opinion to policy announcements and campaign messages ahead of 2012 presidential election. The ability to quickly understand consumer attitudes and advantage of when they noticed that there was a steady



#### International Journal of Advanced Research in Computer and Communication Engineering ISO 3297:2007 Certified

Vol. 5, Issue 12, December 2016

increase in negative feedback to the music used in one of For analysing the reviews, we have to take polarity into their television adverts.

#### **OBJECTIVES**

- Data Retrieval: The huge amount of data is collected from Google API.
- Storage: This data is stored in Hadoop distributed file system for further processing like mapper in Map-Reduce programming approach. The data stored in HDFS system.
- **Data Processing:** Data collected over a period of time is processed by using java and distributed processing software framework developed by Apache Hadoop and using map reduce programming model and Apache hive frame work.
- Data Analysis: The output obtained from reducer phase is analyzed.
- Data Representation: Representation of classified data in the form of graphs.
- At the end we will get the outcome in the form of classified that is Positive, Negative and Neutral and on the basis of this finally predict the result whether the selected android application is genuine or fraud.

This project will mainly analyse the predefined stored Android application feedback data and classify it based on polarity.

Analysis of data consists following steps:

#### 1. Tokenization:

All the words in a comment are broken down into tokens. This is the tokenization process. For example, '@Sameer That is an awesome application!' is broken down into individual tokens such as '@Jack', 'That', \_is', 'an', 'awesome', 'car'. Emoticons, abbreviations, hashtags and URLs are recognized as individual tokens. Each word in a comment is separated by a space. Therefore, on encountering a space, a token is identified.

#### 2. Normalization:

The normalization process verifies each token and performs some computing based on what kind of token it is.

- If the token is an emoticon, its corresponding polarity is taken into account by searching the emoticon dictionary.
- If the token is an acronym, it is checked in the acronym dictionary and the full form is stored as individual tokens.
- Intensifiers such as 'AWESOME' are converted into lowercase and the token is stored as 'awesome'.
- Spelling of character repetitions such as 'veryyyyy' are first corrected into 'very' and then stored as 'very'.
- The normalization process also discards all those tokens which, in no way, contribute to the sentiment of URL's.

consideration using various types of dictionaries.

1) Lexical Dictionary: It mainly consists of most of the English words which will help us to analyse the reviews by matching the word in the reviews with the words in the lexical dictionary. It also consists of idioms, phrases, headwords and multiword.

2) Acronym Dictionary: It is used to expand all the abbreviations and acronyms which will further generate words which can be analysed using lexical dictionary.

3) Emoticon Dictionary: Reviews containing emoticons can be analysed by using this dictionary. Emoticons are basically the textual portrayal of the reviews mode which conveys some meaning.

4) Stop Words Dictionary: These are the words in the reviews which do not have any polarity and they need not be analysed. So they are eliminated and tagged as stop words. We maintain a dictionary with the list of all stop words for example able, are, both, etc.

#### Sentiment Classifier:

The reviews are broken down into tokens where each token is assigned polarity which is a floating point number ranging

A. Positive Reviews: Positive reviews are the reviews which show a good or positive response towards something. For example reviews such as-

It was an inspiring movie!!!! or —Best movie ever .

B. Negative Reviews: Negative reviews can be classified as the reviews which show a negative response or oppose towards something.

For Example reviews such as -Waste of time or -Worst movie everl.

C. Neutral Reviews: Neutral reviews can be classified as the reviews which neither show a support or appreciate anything nor oppose or depreciate it. It also includes reviews which are facts or theories.

For example reviews such as -Earth are round.

#### **Classification:**

At the end system will classify the android application feedback data into Positive, Negative, Neutral reviews with the help of data dictionary

#### **RELATED WORK**

Over the last decade, there has been an explosion of work exploring various aspects of sentiment analysis: detecting subjective and objective sentences; classifying sentences as positive, negative, or neutral; detecting the person expressing the sentiment and the target of the sentiment; detecting emotions such as joy, fear, and anger; visualizing sentiment in text; and applying sentiment analysis in health, commerce, and disaster management. such tokens are called stop word. It also discards Surveys by Pang and Lee (2008) and Liu and Zhang (2012) give a summary of many of these approaches.



#### International Journal of Advanced Research in Computer and Communication Engineering ISO 3297:2007 Certified

Vol. 5, Issue 12, December 2016

proposed to detect the polarity of words. Hatzivassiloglou and McKeown (1997) proposed an algorithm to determine the polarity of adjectives. SentiWordNet (SWN) was created using supervised classifiers as well as manual annotation (Esuli & Sebastiani, 2006). Turney and Littman (2003) proposed a minimally supervised algorithm to calculate the polarity of a word by determining if its tendency to co-occur with a small set of positive seed words is greater than its tendency to co-occur with a small set of negative seed words. Mohammad, Dunne, and Dorr (2009) automatically generated a sentiment lexicon of more than 60,000 words from a thesaurus. We use several certain seed hashtag words such as #cute and #sucks as of these lexicons in our system. In addition, we create two labels of positive and negative sentiment.

Semi-supervised and automatic methods have also been new sentiment lexicons from using hashtags and emoticons.

> Since manual annotation of data is costly, distant supervision techniques have been actively applied in the domain of short informal texts. User-provided indications of emotional content, such as emoticons, emoji, and hashtags, have been used as noisy sentiment labels. For example, some user feedback their with emoticons as labeled data for supervised training. Emoticons such as :) are considered positive labels of the comment and emoticons such as :( are used as negative labels or use

#### PROPOSED SYSTEM

#### Architecture:

Following gives the description of blocks used in system architecture.

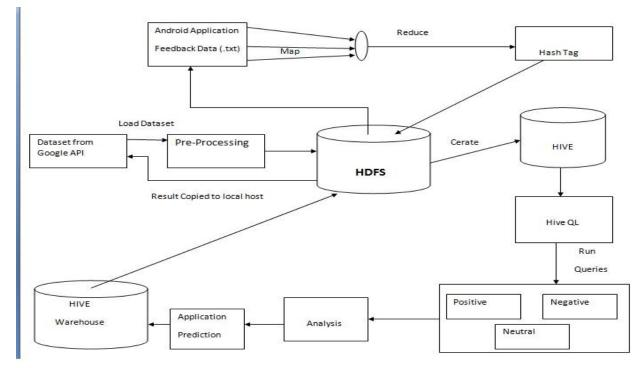


Fig.1 Overall Architecture of Proposed System

- Data Pre-Processing: The dataset which is used in our proposed system initially is in unstructured form. By using string tokenization process and Porter Stemming algorithm convert this unstructured data into structured form.
- HDFS: Stored structured data in hadoop distributed file system for further processing like Map-Reduce for sentiment analysis. The positive, negative and neutral word base analyses are done in map-reduce process.
- HIVE ETL Tool: The Hive is a ETL tool use for internal query processing.
- Analysis: In analysis module there are various type of

analysis will be done on the basis of previous word base sentiment analysis and users given rating.

- Application Leading Event: It shows rank of the 0 selected application.
- Ranking Based Analysis: It shows how many days the selected application is in top 300 application.
- 0 Session Based Analysis: It shows how many sessions are done for particular application.
- Rating based Analysis: It shows the rating which is given by users to particular application.
- Cosine Similarity: It compares the result to the 0 expected result.



International Journal of Advanced Research in Computer and Communication Engineering ISO 3297:2007 Certified

Vol. 5, Issue 12, December 2016

store the final prediction for each application.

#### **EXPERIMENTAL SETUP**

For the experiment, we take the android application in form of positive, negative and neutral comments as feedback data as input. Initially it is in unstructured format follows.

HIVE warehouse: This is a HIVE warehouse, where (i.e text form). We are considering this text file as dataset. This dataset is freely available on Google API. All experiment is performed using i3 processor 4GB RAM. The Operating system is Ubuntu 12.4 LTS. We are using Java for programming. This will give the result of reviews

App Name	Total Review Extracted 340	Positive Sentiment 289	Negative Sentiment	Precision Positive Sentiment	Precision Negative Sentiment 0.15
Instagram			51	0.85	
Twitter	478	348	130	0.72	0.27
Snapchat	148	72	76	0.48	0.51
Facebook Lite	389	247	142	0.63	0.36
MX Player Pro 1047		748	299	0.71	0.28
VLC for Android	145	41	104	0.28	0.71
poker	79	19	60	0.24	0.75

Fig.2 Dataset after Processing

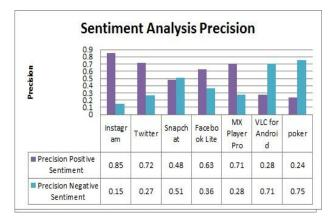


Fig.3 (a) Sentiment Analysis precision

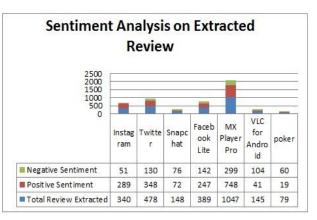
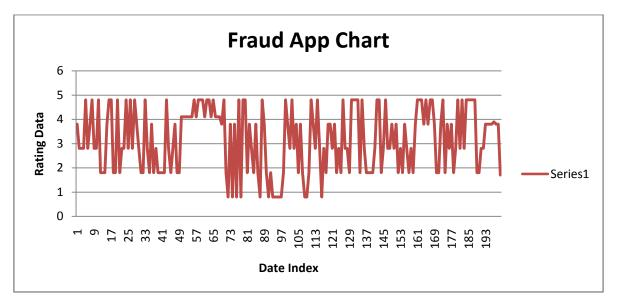


Fig (b) Sentiment analysis on extracted Review

Application Leading Event: It shows rank of the selected application.



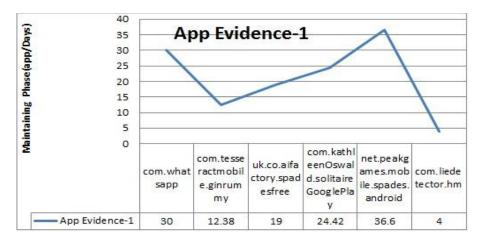


### International Journal of Advanced Research in Computer and Communication Engineering

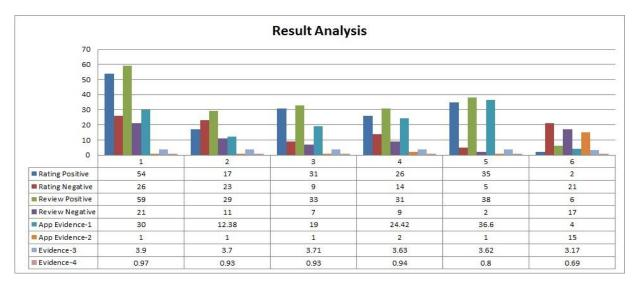
ISO 3297:2007 Certified

Vol. 5, Issue 12, December 2016

Session Based Analysis: It shows how many sessions are done for particular application.



Result Analysis: Combine analysis of the android application prediction as follows.



#### Simulation Results:

1. Pre-Processing: In this firstly we convert the unstructured file into structured form as shown in fig.4.

					Ranking Fraud Detection Pl	hases = Data Set-PreProces	ssing • Start!
Pre-Processing							
Load Data-Set ::	StartII				Time Details ::		
App Id	Title	Link	Rating Value	Rating Count	No of Download	Attribute Name	Details
com.whatsapp	"WhatsApp Messenger	"https://play.google.com/	*4.433413028717041*,	"35615441"	*1,000,000,000 - 5,000	File Read Time	187 MS
com.works.timeglass.logoquiz	"Picture Quiz: Logos - An	"https://play.google.com/	*4.136659145355225*,	"263973"	*10,000,000 - 50,000,0	No of APP	865
net.suckga.ilauncher2	"Launcher - Android Apps	"https://play.google.com/	*4.057487487792969*,	*2157*	"10,000 - 50,000",	Preprocessing Time	1622 MS
logo.quiz.company.logosqui	"Logo Quiz Perfect! - And	"https://play.google.com/	"4.149927616119385",	"35984"	"1,000,000 - 5,000,000",	Algorithm Used	Java Logic
com.fillaninc.seconds	"30 Seconds Quiz - Androi	"https://play.google.com/	"3.4700000286102295",	*100*	*10,000 - 50,000*,	Review After Preprocessing	107924
com.mobinlife.picsquiz	"PICS QUIZ - Guess the w	"https://play.google.com/	*4.361473083496094*,	*138002*	*1,000,000 - 5,000,000*,		
quess.the.movie.and.chara	"Guess The Movie & Char	"https://plav.google.com/	*4.112098693847656*.	*19465*	*1.000.000 - 5.000.000*. *		
Display Fetch Review :			"4.112098693847656".	*19465*	*1,000,000 - 5,000,000", *		
Display Fetch Review :		Re	eview	4 - Datove			
Display Fetch Review : APP ID com.whatsapp		Re	eview st well build messenger. Definit	ely the best messenger e	Rating		
Display Fetch Review		Re Mo I d	eview st well build messenger. Definit on't think any other app can ed	ely the best messenger e lipse this This is the ultim	Rating ver existed. Far far better th 5		
Display Fetch Review : APP ID com.whatsapp com.whatsapp		Re Mo I d poir	tview st well build messenger. Definit on't think any other app can ed 1 our Team refer sponsor ID 41	ely the best messenger e lipse this This is the ultim 5595 and join me Earn re	Rating ever existed. Far far better th 5 ate messaging app. There ha 5		
Display Fetch Review : APP ID com.whatsapp com.whatsapp com.whatsapp com.whatsapp		Ri Mo I d por HI	tview st well build messenger. Definit on't think any other app can ed 1 our Team refer sponsor ID 41 VMATSAPP I AM IN A COUNTR	ely the best messenger e lipse this This is the ultim 5995 and join me Earn rs Y CALLED SCOTLAND WE	Rating ver existed. Far far better th 5 te messaging app. There ha 5 900a day as partimeful tim 5		
Display Fetch Review : APP ID com.whatsapp com.whatsapp com.whatsapp		Re Mo I d joir HT WC	tview st well build messenger. Definit on't think any other app can ed n our Team refer sponsor ID 41 WHATSAPP I AM ID A COUNTR WHATSAPP I AM ID A COUNTR	ely the best messenger e lipse this This is the ultim 5595 and join me Earn rs Y CALLED SCOTLAND WE Just Install Champcash.	Rating ver existed. Far far better th, 5 ste messaging app. There ha 5 900a day as partimeful tim 5 RES MY FLAG AND THE WELS 1		

Fig.4 after processing Dataset



#### International Journal of Advanced Research in Computer and Communication Engineering

ISO 3297:2007 Certified

Vol. 5, Issue 12, December 2016

2. Map-Reduce: In this module word based sentiment analysis will be done.

	NKING FRAUD FOR MOBILE APPS	Ranking Fraud Detection Phases ::	Text Sentiment Analysis-One App - Start!				
Pre-Processing Review Pre-Processing Review Based Sentiment Review Based Sentiment Word Based Sentiment							
Fetch App ID :: com.whatsapp Start Review Based Sentimer Positive Review ::							
App Id	Review	Sentiment per Sentence	Sentiment Count	Verdict			
com.whatsapp	Most well build messenger. Definitely the best mess	Neutral, Positive, Neutral, Neutral, Neutral	[=295, Neutral=4, Positive=1]	Neutral			
com.whatsapp	I don't think any other app can eclipse this This is $\ensuremath{t}\xspace$	Negative, Negative, Neutral	[=297, Negative=2, Neutral=1]	Negative			
com.whatsapp	join our Team refer sponsor ID 415595 and join m	Negative	[=299, Negative=1]	Negative			
com.whatsapp	HI WHATSAPP I AM IN A COUNTRY CALLED SCOTL	Negative	[=299, Negative=1]	Negative			
com.whatsapp	WOW Free Job Free Job Just Install Cham	Negative, Negative, Negative, N	eutral [=295, Negative=4, Neutral=1]	Negative			
com.whatsapp	Latest update doesn't work at all. Not sending mes	Negative, Negative, Neutral	[=297, Negative=2, Neutral=1]	Negative			
com.whatsapp	Feature Request 1. PLEASE add tag support in the	Neutral, Neutral, Positive, Neutral, Neutral	[=295, Neutral=4, Positive=1]	Neutral			
com.whatsapp	I have realised that when I received messages, th	Negative, Negative, Neutral	[=297, Negative=2, Neutral=1]	Negative			
com.whatsapp	No Privacy At All. Install at your own risk 3 star's b	Neutral, Negative	[=298, Negative=1, Neutral=1]	Negative			
com.whatsapp	This app is excellent The only thing I'd like to see in	Positive, Positive	[=298, Positive=2]	Positive			
com.whatsapp	Since after the app date my Whatsapp does not po	Negative	[=299, Negative=1]	Negative +			
Time Details ::							
Attribute Name		Details					
Positive Review		ک ا					
Negabive Review 47							

Fig.5 Map-Reduce

#### 3. Result:

DISCOVERY OF RANKING FRAUD FOR MOBILE APPS			ting Fraud Detection Phases :: App Pre	ediction Start!			
Pre-Processing Review Pre-Processing Review Based	d Sentiment Review Based Sentiment Word Based Se	entiment Leading Session Evidence-1 Evidence-2	Evidence-3 Evidence-4 APP Prediction				
App Ranking Predictions Show Prediction :: Start!							
Rating Based	Ranking Based	Evidence-1	Evidence-2	Evidence-3			
0	1	o	0	0			
			- -				
Ranking Fraud :: NO							

#### CONCLUSION AND FUTURE WORK

This project will give us hands on experience of handling also computes other results like the user with maximum and parallel processing of huge amount of data. Data collection process will introduce us to Java Google API. We will get exposure to work with prominent parallel data processing tool: Hadoop Apache Hadoop framework is gaining significant momentum from both industry and academia as the volume of data to analyses growth rapidly. This project will help us not only to gain knowledge about installation and configuration of hadoop distributed file system but also map reduce programming model. Amongst the many fields of analysis, there is one field where humans have dominated the machines more than any – the ability to analyses sentiment, or sentiment <sup>[2]</sup> analysis. The future of this data analysis field is vast. This project not only analyses the sentiments of the user but

friends/followers, top application etc. hence hadoop can also be effectively used to compute such results in order to determine the current trends with respect to particular topics. This can be very useful in the marketing sector.

#### REFERENCES

- Xindong Wu, Fellow, IEEE, Xingquan Zhu, Senior Member, [1] IEEE, Gong-Qing Wu, and Wei Ding, Senior Member, IEEE "Data Mining with Big Data" IEEE TRANSACTIONS ON KNOWLEDGE AND DATA ENGINEERING, VOL. 26, NO. 1 97-107, Jan-2014.
- Changbo Wang, Zhao Xiao, Yuhua Liu, Yanru Xu, Aoying Zhou, and Kang Zhang, -SentiView: Sentiment Analysis and Visualization for Internet Popular Topics, IEEE Transactions On Human-Machine Systems, Vol. 43, No. 6, November 2013 .



International Journal of Advanced Research in Computer and Communication Engineering ISO 3297:2007 Certified

Vol. 5, Issue 12, December 2016

- [3] Apoorv Agarwal, Boyi Xie, Ilia Vovsha, Owen Rambow and Rebecca Passonneau, —Sentiment Analysis of Twitter Datal, Department of Computer Science, Columbia University.
- [4] Jianshu Weng, Ee-Peng Lim, Jing Jiang, Qi He, —TwitterRank: Finding Topic-sensitive Influential Twitterersl, WSDM'10, February 4–6, 2010, New York City, New York, USA Copyright 2010 ACM.
- [5] Efthymios Kouloumpis, Theresa Wilson, Johanna Moore, —Twitter Sentiment Analysis: The Good the Bad and the OMG!!, Proceedings of the Fifth International AAAI Conference on Weblogs and Social Media Rushabh Mehta, Dhaval Mehta, Disha Chheda, Charmi Shah and Pramila M. Chawan, —Sentiment Analysis and Influence Tracking using Twitterl in International Journal of Advanced Research in Computer Science and Electronics Engineering, Vol 1, Isuue 2, May 2012.
- [6] Bo Pang and Lillian Lee, —Opinion Mining and Sentiment Analysisl, Foundations and Trends in Information Retrieval Vol. 2, No 1-2 (2008) Aditya Pal & Scott Counts, —Identifying Topical Authorities in Microblogsl, WSDM'11, February 9–12, 2011, Hong Kong, China, Copyright 2011 ACM.
- [7] Ahmed and Karypis 2012, Rezwan Ahmed, George Karypis, Algorithms for mining the evolution of conserved relational states in dynamic networks, Knowledge and Information Systems, December 2012, Volume 33, Issue 3, pp 603-630.
- [8] J. Mervis, "U.S. Science Policy: Agencies Rally to Tackle Big Data," Science, vol. 336, no. 6077, p. 22, 2012.
- [9] R. Ahmed and G. Karypis, "Algorithms for Mining the Evolution of Conserved Relational States in Dynamic Networks," Knowledge and Information Systems, vol. 33, no. 3, pp. 603-630, Dec. 2012.

#### BIOGRAPHIES

**Mr. Prakash Rangnath Andhale** has received B.E degree in Computer Engineering, Nasik. He is currently pursuing Master Degree in Computer Engineering at SVIT, Chincholi, Nasik, India .His research interest includes Data Mining, DBMS.

**Prof. S.M. Rokade** presently working as assistant professor in the Department of Computer Engineering at SVIT, Chincholi, Nasik.